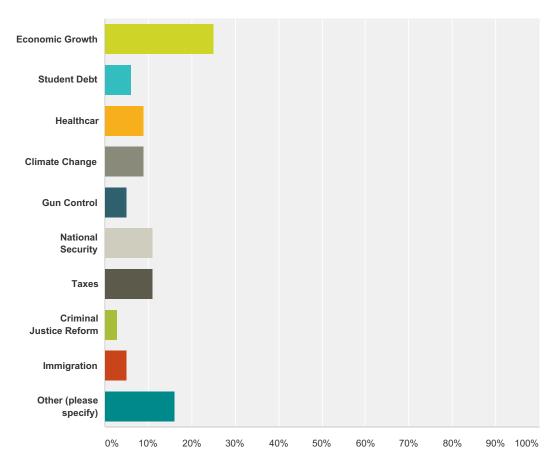
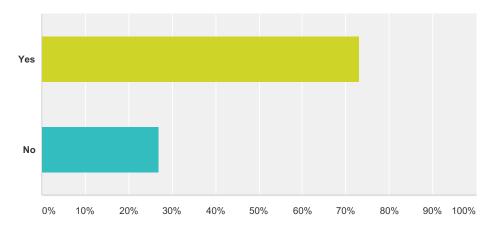
## Q1 What's the most important issue to you when voting in the upcoming 2016 presidential election?



Answer Choices	Responses	
Economic Growth	25.00%	25
Student Debt	6.00%	6
Healthcar	9.00%	9
Climate Change	9.00%	9
Gun Control	5.00%	5
National Security	11.00%	11
Taxes	11.00%	11
Criminal Justice Reform	3.00%	3
Immigration	5.00%	5
	16.00%	16
Other (please specify)		
Total		100

## Q2 Do you believe the U.S. education system provides equal services to all students regardless of gender?

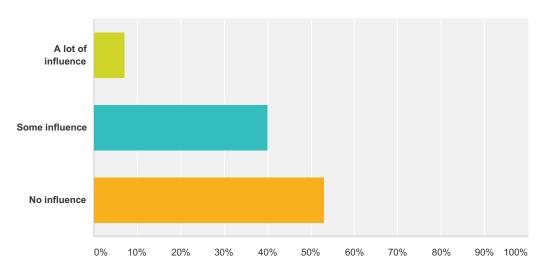




Answer Choices	Responses
Yes	<b>73.00%</b> 73
No	<b>27.00%</b> 27
Total	100

## Q3 To what extent do you feel your gender has influenced your career opportunities, or prevented you from pursuing a particular field?

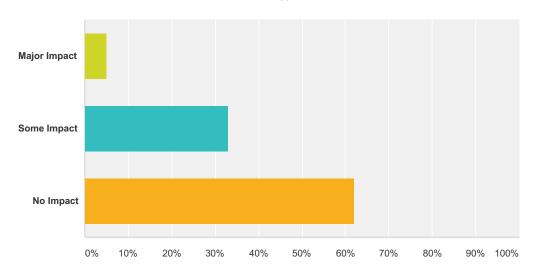




Answer Choices	Responses
A lot of influence	<b>7.00%</b> 7
Some influence	<b>40.00%</b> 40
No influence	<b>53.00%</b> 53
Total	100

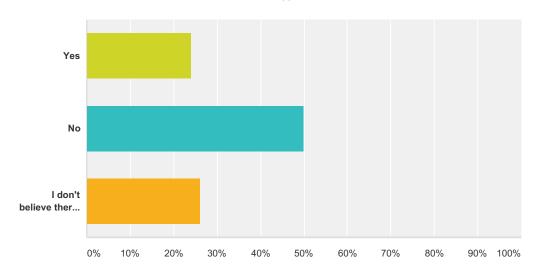
## Q4 To what extent, if any, do you think gender discrimination has played a role in determining your career and/or wage growth?





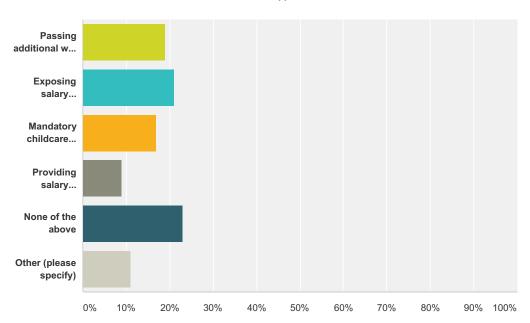
Answer Choices	Responses
Major Impact	<b>5.00%</b> 5
Some Impact	<b>33.00%</b> 33
No Impact	<b>62.00%</b> 62
Total	100

# Q5 There is evidence that women make approximately .77cents for every \$1 made by a man in the U.S. Do you think that government is actively working to close this 'wage gap'?



Answer Choices	Responses
Yes	<b>24.00%</b> 24
No	<b>50.00%</b> 50
I don't believe there is a wage gap	<b>26.00%</b> 26
Total	100

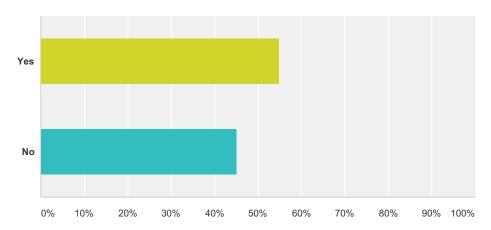
## Q6 Which of the following do you think would be the most effective means of closing the gender wage gap?



Answer Choices		
Passing additional wage equality legislation	19.00%	19
Exposing salary information	21.00%	21
Mandatory childcare benefits / guaranteed time off, access to day care	17.00%	17
Providing salary negotiation workshops for women	9.00%	9
None of the above	23.00%	23
Other (please specify)	11.00%	11
Total		100

### Q7 Do you feel that women are treated equally in the workplace?

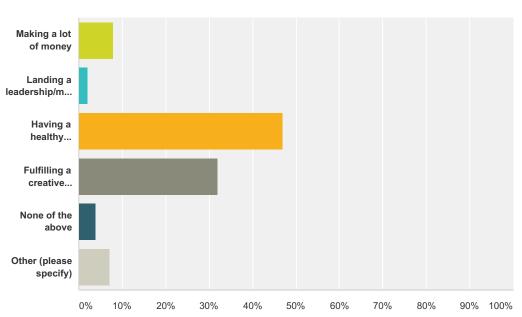




Answer Choices	Responses	
Yes	55.00%	55
No	45.00%	45
Total		100

### **Q8** How do you define a successful career?

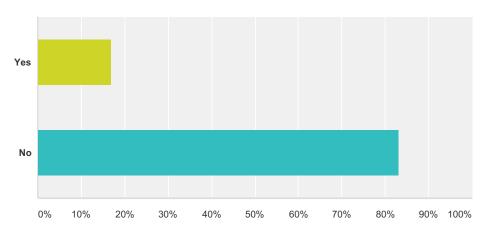




swer Choices	Responses	
Making a lot of money	8.00%	8
Landing a leadership/management role	2.00%	2
Having a healthy work/life balance	47.00%	47
Fulfilling a creative ambition/doing something you're passionate about	32.00%	32
None of the above	4.00%	2
Other (please specify)	7.00%	-
al		100

### Q9 Do you feel that your gender hinders your ability to achieve success in any way?

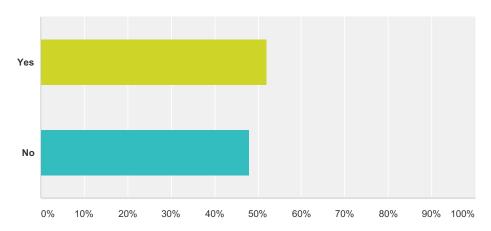




Answer Choices	Responses
Yes	<b>17.00%</b> 17
No	<b>83.00%</b> 83
Total	100

### Q10 Do you think men and women currently share equal responsibility in raising children?

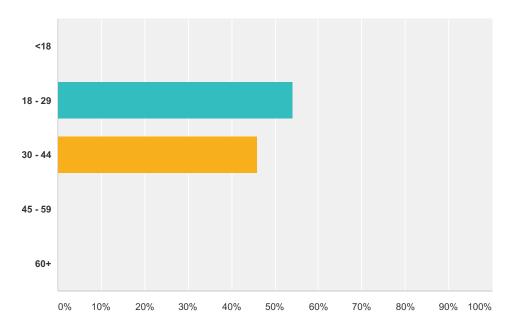




Answer Choices	Responses
Yes	<b>52.00%</b> 52
No	<b>48.00%</b> 48
Total	100

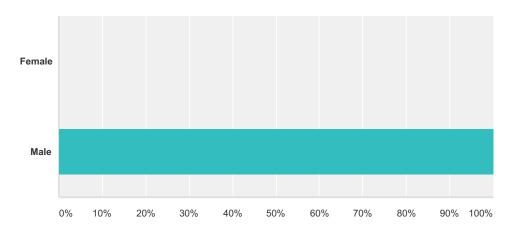
Q11 Age





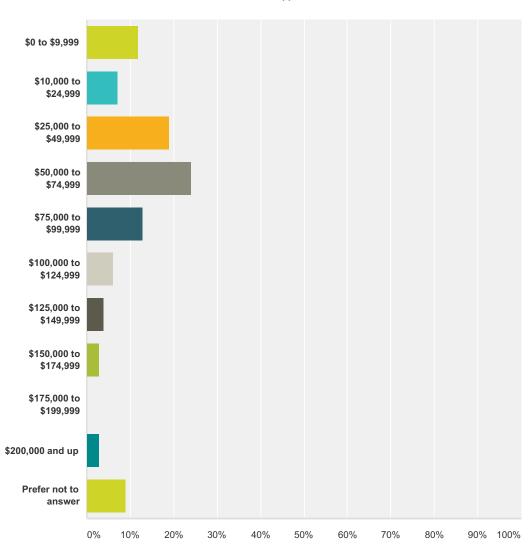
Answer Choices	Responses	
<18	0.00%	0
18 - 29	54.00%	54
30 - 44	46.00%	46
45 - 59	0.00%	0
60+	0.00%	0
Total		100

### Q12 What is your gender?



Answer Choices	Responses	
Female	0.00%	0
Male	100.00%	100
Total		100

### Q13 How much total combined money did all members of your HOUSEHOLD earn last year?



Answer Choices	Responses
\$0 to \$9,999	<b>12.00%</b> 12
\$10,000 to \$24,999	<b>7.00%</b> 7
\$25,000 to \$49,999	<b>19.00%</b> 19
\$50,000 to \$74,999	<b>24.00%</b> 24
\$75,000 to \$99,999	<b>13.00%</b> 13
\$100,000 to \$124,999	<b>6.00%</b> 6
\$125,000 to \$149,999	4.00%
\$150,000 to \$174,999	<b>3.00%</b> 3

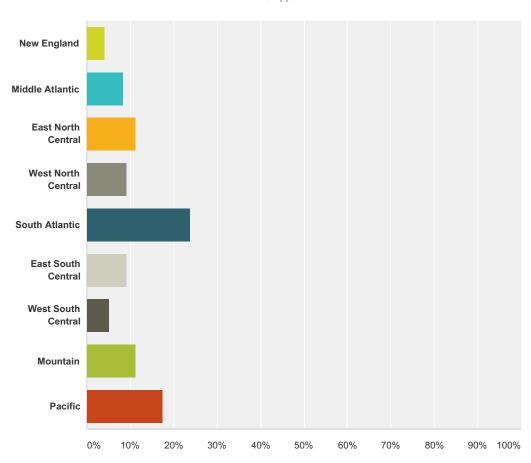
#### Oppression to Opportunity: Gender & Economic Opportunity

SurveyMonkey

\$175,000 to \$199,999	0.00%	0
\$200,000 and up	3.00%	3
Prefer not to answer	9.00%	9
Total		100

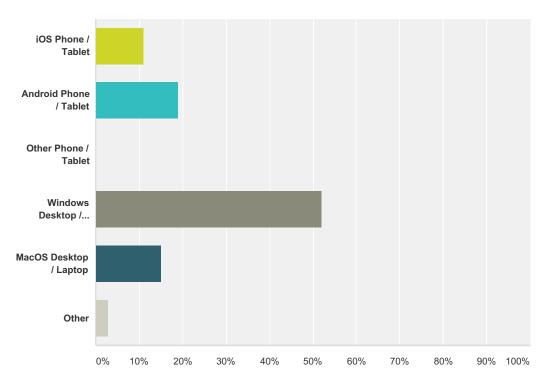
### Q14 US Region

Answered: 97 Skipped: 3



Answer Choices	Responses	
New England	4.12%	4
Middle Atlantic	8.25%	8
East North Central	11.34%	11
West North Central	9.28%	9
South Atlantic	23.71%	23
East South Central	9.28%	9
West South Central	5.15%	5
Mountain	11.34%	11
Pacific	17.53%	17
Total		97

### **Q15 Device Types**



Answer Choices	Responses	
iOS Phone / Tablet	11.00%	11
Android Phone / Tablet	19.00%	19
Other Phone / Tablet	0.00%	0
Windows Desktop / Laptop	52.00%	52
MacOS Desktop / Laptop	15.00%	15
Other	3.00%	3
Total		100